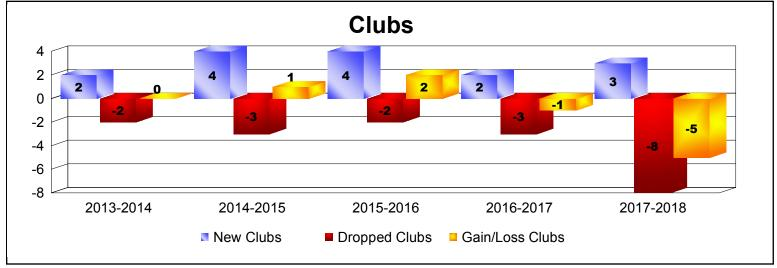
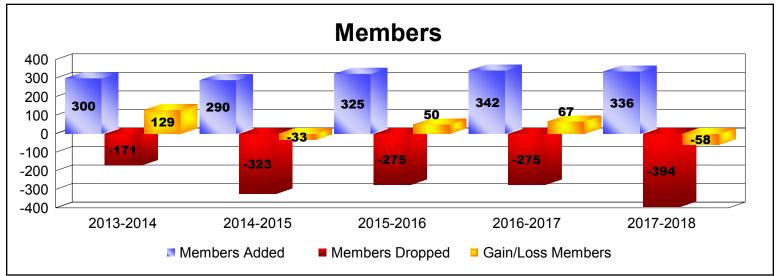
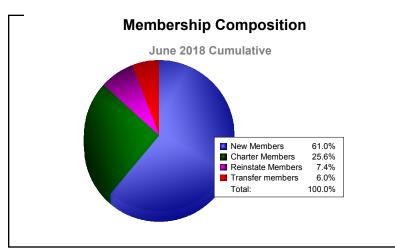
District B 2

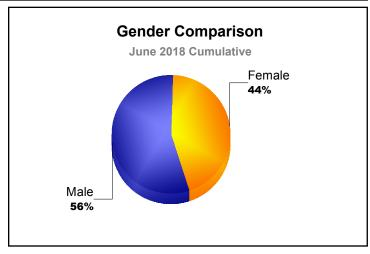
As of June 2018 Cumulative

Year	New Clubs	Dropped Clubs	Gain/ Loss Clubs	New Members	Charter Members	Reinstate Members	Transfer Members	Total Member Added	Total Members Dropped	Gain/ Loss Members
2013-2014	2	-2	0	230	52	17	1	300	-171	129
2014-2015	4	-3	1	188	92	4	6	290	-323	-33
2015-2016	4	-2	2	208	107	7	3	325	-275	50
2016-2017	2	-3	-1	266	62	10	4	342	-275	67
2017-2018	3	-8	-5	205	86	25	20	336	-394	-58
Average	3	-4	-1	219	80	13	7	319	-288	31









MBR0065 Page 1 of 1 8/27/2018 9:27:38AM